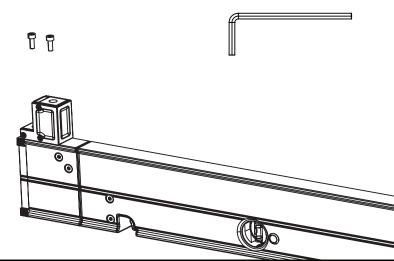
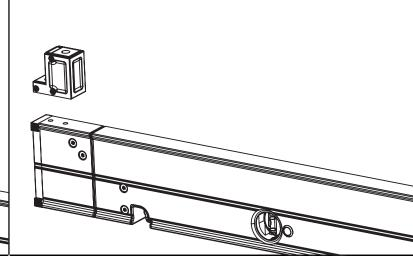


Extendable Plate Level Stand Off Replacement Instructions for Models 5800-0610P & 5800-0712P

1 Remove 2 bolts with provided Allen Key

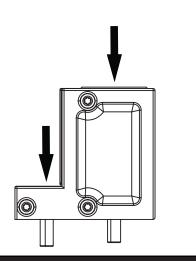


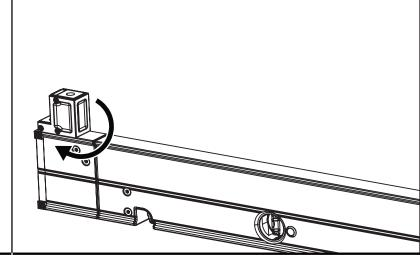




3 Place bolts into new Stand Off Body

Align Stand Off to ensure it is square





Tighten bolts into Level Body

6 Repeat for other side of Level

